# Zappos Product Imagery Style Guide

## Footwear

# Footwear

#### **Standard Footwear Imagery**



This styling will be applied to any shoe without a styling exceptions.. see next slide for **What is an Exception?** 

### What is an Exception?

An Exception: A footwear product that deviates from the average shoe. An exception can also be a styling direction that is implemented in order to innovate beyond industry standards. Basically, each of these items are going to have a different order of images with a different styling treatment.

Boots/shoes over 10 inches Heelv's Bowling Shoes with convertible insoles Fold over slippers Fold over boots Baby's First/Infant Packaged Styles **Reversible Shoes** Shoes with removable Baubles **Double Tongue Shoes** Boots with a removable shaft Boots with removable cover Shoes with built-in socks 3-piece bootie **Zip-down Bootie** Shoes sold with socks Shoes sold with blankets (ugg kids) Multiple shoes sold as one product Boot chaps Insoles Side by side product Flip flops Adaptive Fly-Ease Adaptive Billy Footwear **Convertible Shoes** 

### How do I get an Exception?

#### Have you gotten brand feedback or a request for a change?

- Please give an exact detailing of what quality issues that brand is noticing, and the exception desired.

#### Do you have a new product that will break ALL the rules?

- If you don't see your footwear type in the exceptions list, but you know that there is a detail or selling feature that isn't being correctly shown please reach out.

Email me: lchaves@zappos.com

#### Boots/Shoe Styles> 10 inches



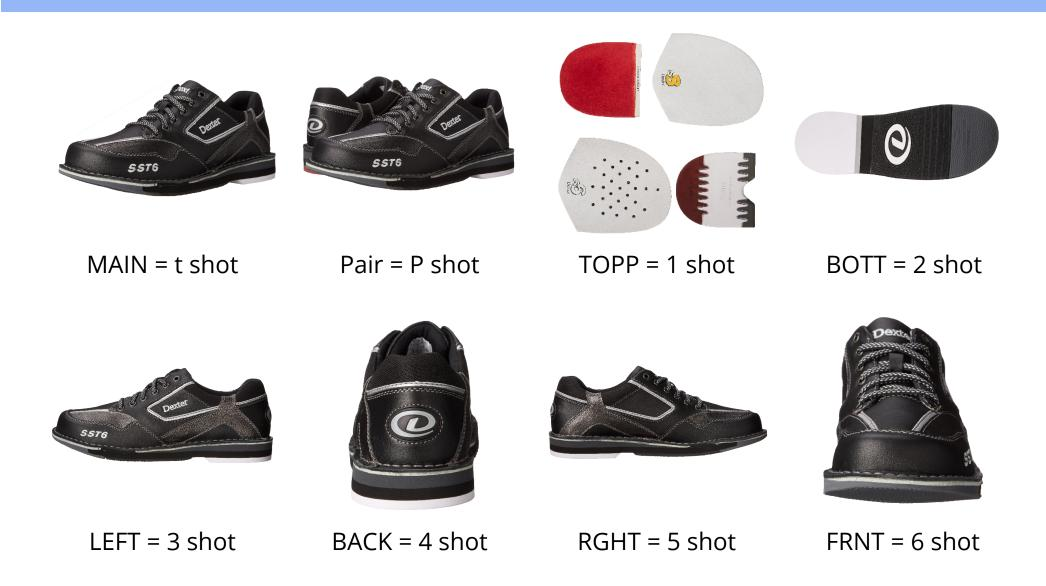
Only deviation is that the 1-shot will only showcase the toe of the shoe, simply because the shaft would cover a full view of the toe.





Always imaged with the wheel in the shoe

#### **Bowling Shoes With Insert Soles**



Bowling Shoes with Sole Inserts should be imaged with the inserts unattached to the shoe in the .TOPP variant side by side with 1 inch between each insert.

#### **Fold Over Boot Slippers**

MAIN = t shotBOTT = 2 shotPair = P shotTOPP = 1 shot BACK = 4 shot RGHT = 5 shotFRNT = 6 shot LEFT = 3 shot

The pair shot is where the styling deviates, one boot is folded over and the other is unfolded. Following the pair shot all other images should feature it folded down.

#### **Fold Over Boots**



The pair shot is where the styling deviates, one boot is folded over and the other is unfolded. Following the pair shot all other images should feature it folded down.

#### **Baby's First/Infant Packaged Styles**



Any infant/crib shoes that include a box with a clear display window packaging, plastic pouches and containers should not be considered as display boxes.

#### **Reversible Shoes**



Styling deviates at the pair shot where the shoe is reversed.

#### Shoes with removable baubles



The left varriant will feature the shoe without the bauble

#### **Double Tongued Shoes**



The PAIR features the shoe folded up on the RIGHT shoe.

#### **Removable Shaft Boots**



The pair shot will feature the boot at both heights

#### **Removable Boot Cover**



The pair shot will feature the boot with both the cover and the cover off

#### Shoes with Built in Socks



The pair shot will feature the boot at both heights

#### **3 Piece Bootie**



MAIN = t shot





TOPP = 1 shot

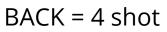
BOTT = 2 shot







LEFT = 3 shot



RGHT = 5 shot

FRNT = 6 shot

The pair shot will feature the boot at both heights and the 5 shot will have the third length attachement.

#### Zip Down Bootie



MAIN = t shot

Pair = P shot



TOPP = 1 shot

BOTT = 2 shot



LEFT = 3 shot



BACK = 4 shot





RGHT = 5 shot

FRNT = 6 shot

The .PAIR features the zipper all the way up on the right shoe. A zip down boot features an interior design that features a different

#### **Convertible Strap Shoe**









MAIN = t shot

Pair = P shot

TOPP = 1 shot

BOTT = 2 shot









LEFT = 3 shot

BACK = 4 shot

RGHT = 5 shot

FRNT = 6 shot

Image variants feature strap styled on back heel based on logo orientation on the strap.

P-shot features the strap moved forward onto the prod-

#### Shoes w/Sock Combo



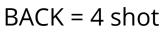








LEFT = 3 shot



RGHT = 5 shot

FRNT = 6 shot

Sock will be featured on form in that will be added to the T shot so it can be featured on the 5 shot.

#### Shoes sold with blankets



The P-shot will feature the set

#### **Multiple Shoes Sold as a Single Product**









MAIN = t shot

Pair = P shot

TOPP = 1 shot

BOTT = 2 shot

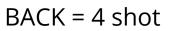








LEFT = 3 shot



RGHT = 5 shot

FRNT = 6 shot

These shoes are offered under the same ASIN as one product. The set will be featured P shot with the toes facing downward.

#### **Boot Chap**



Pair = P shot

This just recieves one image, a P-shot.

#### Insoles



Pair = P shot



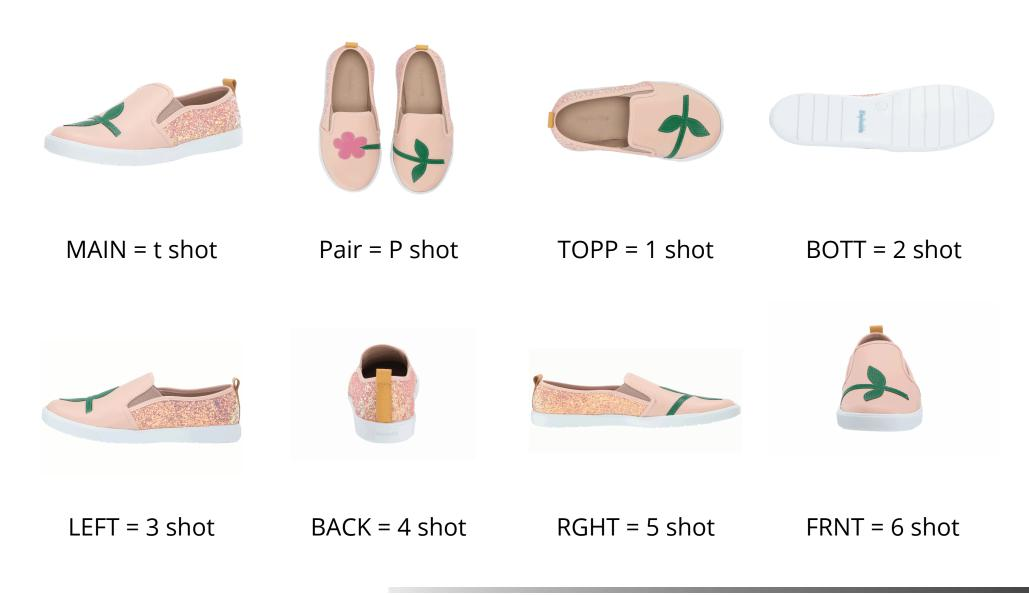
Main= T shot



#### PT01= 1 shot

This recieves a p and t shot, and a 1-shot

#### Products That Need a Side by Side Shot



Designs that spread across the shoe - Right and left are different from each other.

#### **Flip Flops**



The pair shot will be overhead, and if there is a graphic it will be oriented so the graphic can be read.

#### **Adaptive Fly Ease**



These shoes have additional features for an easy to take on/off capabilities. These shoes will be imaged showcasing their adaptive features.

#### **Adaptive Billy Footwear**



These shoes have additional features for an easy to take on/off capabilities. These shoes will be imaged showcasing their adaptive features.

#### **Collapsible Heels**



These shoes have an extra functionality that converts the loafer into a mule, this will be represented in the pair shot.